Guidance

Curriculum and Standards

Primary *National Strategy*

Excellence and Enjoyment: social and emotional aspects of learning

Getting on and falling out Family activities

Headteachers, teachers and practitioners in primary schools, middle schools, special schools and Foundation Stage settings

Status: Recommended
Date of issue: 05-2005
Ref: DfES 1336-2005 G

department for

education and skills

creating opportunity, releasing potential, achieving excellence

SureStart

Disclaimer

The Department for Education and Skills wishes to make it clear that the Department and its agents accept no responsibility for the actual content of any materials suggested as information sources in this document, whether these are in the form of printed publications or on a website.

In these materials icons, logos, software products and websites are used for contextual and practical reasons. Their use should not be interpreted as an endorsement of particular companies or their products.

The websites referred to in these materials existed at the time of going to print. Users should check all website references carefully to see if they have changed and substitute other references where appropriate.

Gold set: activities for parents and carers

Note to teachers

This half-term's theme is about the skills involved in getting along with each other. This includes exploring ideas about friendship as well as the skills involved in learning collaboratively. The Gold set includes activities designed for children to explore some of the relationships in their family as well as ideas designed to support parents and carers in encouraging their children's friendships.

The Gold set is written with the busy teacher in mind, with one activity per sheet designed for the children to take home with them. As a class teacher you know your children and will need to think about which activities will be successful for them.

It is important that the activities are seen to be supportive and that children who are unable to use them with their parents or carers should not be put at a disadvantage. Emphasise, when sending materials home, that the activities can be done with any adult who is important to the child, not necessarily their parents or carers. It might help to make sure that there are also adults at school (including any who run breakfast or after-school clubs) who can spend a little time with the children on the activities, if necessary.

The activities are designed to be voluntary. They are not designed to be taken in or marked.

All the documents, including the letter to parents and carers, are available as Microsoft[®] Word files on the CD-ROM that accompanies these materials, so that you can adapt them for use in your school.

The Gold set in summary

This table is designed to help you plan what you do as a whole staff. Some of the activities have recommended year groups, but others can be divided up as you wish.

© Crown copyright 2005 DfES 1336-2005 Getting on and falling out Family activities

Primary National Strategy

Number	Туре	Name and summary	Recommended for	Class
1	Finding out	Who did you meet today? Finding out about each other and the people you met	Red and Blue	
2	Doing	Having friends to tea Planning a tea party for dolls/ teddies or friends	Red and Blue	
3	Finding out	My friends An opportunity to talk about current and past friends	Any age	
4	Doing	Snakes and ladders	Blue and Yellow	
5	Talking and doing	Getting along in my family Exploring good and bad times in the family and planning to make things better (resolving conflicts)	Blue, Yellow or Green	
6	Doing	Family picture Drawing a picture together	Any age	
7	Doing and talking	Picture of my friends Drawing a picture of friends doing things together	Any age	
8	Doing	All stars Giving compliments and saying 'thank you'	Any age	
9	Thinking and talking	Family circle Thinking about the people in our lives	Blue, Yellow and Green	
10	Thinking and talking	Resolving conflict An opportunity to look at conflicts in the family	Yellow and Green	
11	Finding out	Family detectives Finding out about how members of the family resolve conflict	Yellow and Green	
12	Doing	Peaceful problem solving Using the format at home	Yellow and Green	
13	Doing and thinking	Family discussion circle Setting up a family discussion circle. This should be used when you know the parents and carers well and feel that they are really committed to the approach. It should be made very clear that it is just one idea that might help to solve problems in the family.	Green	

Letter to parents and carers

Dear Parents and Carers

The theme for this half-term's work on developing children's social, emotional and behavioural skills is Getting on and falling out. Over this half-term we will be helping the children to learn about and understand friendship and the best ways of learning together.

This theme will start with an assembly and be followed up in class. We hope that you will be able to join us in school for some of these assemblies and some of the work in classrooms.

This half-term your child will bring home some cards with activities on them. These will help your child tell you about what we have been doing, suggest some things to do together and provide some ideas for you to try out in your family.

We will be happy to talk about this with you if you would like to.

With best wishes

Class teacher or headteacher

© Crown copyright 2005 DfES 1336-2005 Getting on and falling out Family activities

Primary National Strategy




Who did you meet today?

Tell each other about two people you met today. These questions might help you get started.

- What did you talk about?
- What did you do or play?
- Did you like the people?
- What did you like about them?

When you have finished you might like to draw them on these outlines by adding some things that make them special.

Or on the back of the paper you might like to draw a picture of you and your friend.





Having friends to tea

Invite a friend to your house for tea together. You might like to prepare something to eat together. Your friend might be a child or an adult. It doesn't matter as long as you have tea together.

女女女女女女女女女女

If you would rather you could have a teddy bears' tea party and invite teddies and dolls.





My friends

Take turns to finish the sentences.

A friend I used to know

I had a friend called ...

We met when ...

When we were together we liked to ...

I used to like my friend because ...

My friend

I have a friend called ...

We met when ...

When we are together we like to ...

I like my friend because ...

You might like to draw a picture of your friends.



Snakes and ladders

This is a special game of snakes and ladders. Sometimes being friends is tough and things can go wrong. This game helps you think about the things that make a friendship go well and those that might make it go badly.

Take it in turns to spin the spinner or throw the die. Move your counter around the board. When you land on a 'bad friend snake' it is like being eaten – your counter will need to go right to the bottom of the snake and end up on a square lower down. When you land on a 'good friend ladder' your counter can climb the ladder and get off at the square at the top.

Remember to take turns and be honest.

It feels good to win but don't forget how it feels to lose.

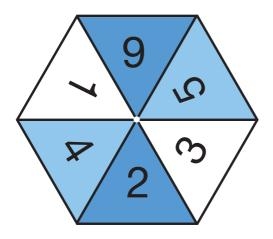
Good luck!



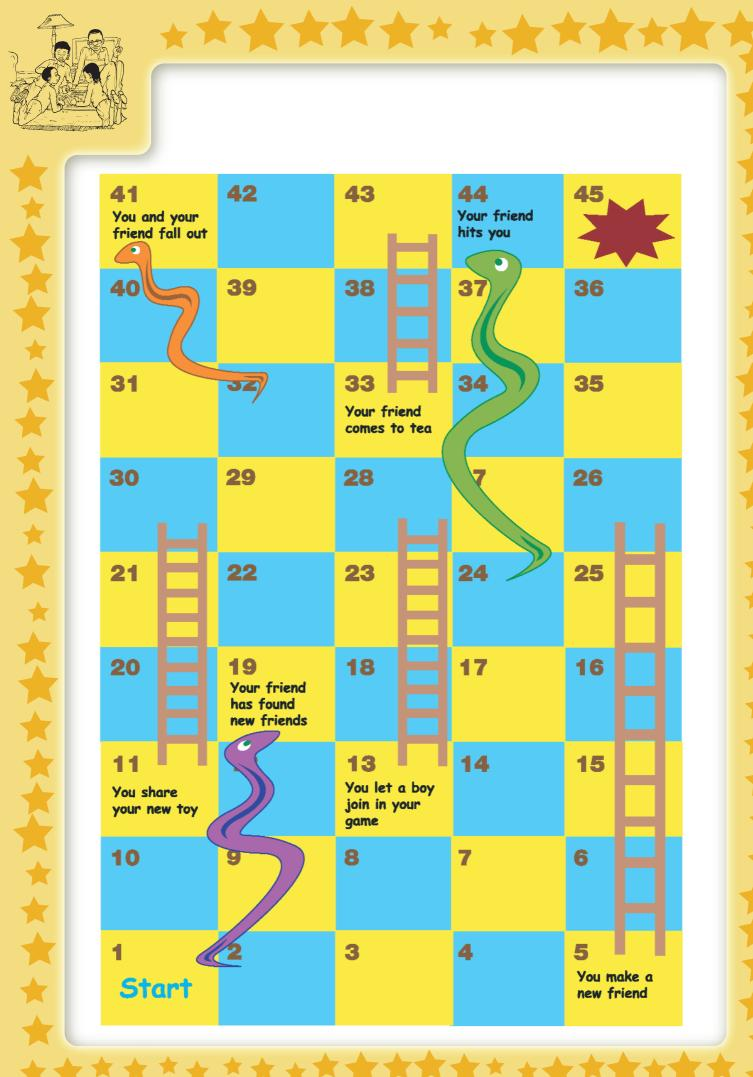








Cut out the counters and the spinner. Make the spinner with a matchstick or pencil.





Getting along in my family

All families have times when they get along well together and times when they tend to fall out. Sometimes we find it hard to make up or even talk about it. Here are some questions to talk about.

When are the times that you get along best?

When are the times that you fall out most?

Sometimes falling out is OK but sometimes it makes everyone upset.

What can you do at the times you fall out most to make everyone feel better?



Family picture

Draw a picture of the people in your family doing things together.




Picture of my friends


Draw a picture of you and your friends doing something together.



All stars

Sometimes it is hard to find the time to give a compliment or say thank you to people you care about. Cut out the stars and use them to do just that.








Getting on and falling out 9

Family circle

In our lives there are lots of different people that are important to us. These might be relatives or they might be friends. They are important in different ways. Draw your own family and friends circles together and talk about the people in the circles and why they are important. Place the names of very special people in the circle in the middle. These might be the people you live with and those you see often or who are very important to you. Put all the names of other family and friends somewhere in the circles – those you feel closest to near the middle and those not so close to you near the outside. Talk about the people and where their names should go.





Getting on and falling out 10

Resolving conflict

Imagine that you are working on a TV programme about families. It is your job to give advice to parents and children about making their family life better.

Here are the problems the families in the programme have. What advice will you give each person?

I am 11 years old. I'm fed up with my mum and dad. They just don't listen to my point of view. They treat me like a child and don't let me go out with my friends. They think I should stay at home and work all the time.

I am very worried about my son. He seems angry all the time. When I ask him to tidy his room, he just tells me I am nagging and goes to his bedroom and turns up the music. What should I do?

My sister is my mum and dad's pet. They are always fussing over her and taking her side when we have an argument. I never get to choose what we watch on TV. I am getting fed up, as it is not fair.

My daughter seems to be in with a really bad crowd. She wants to stay out until after it is dark. These friends look really rough. There has been a lot of trouble in our area and I don't want her to get into trouble. She used to be such a nice girl.

My dad and my older brother are always arguing. They both get really angry and start shouting and throwing things. I hate it and wish they would stop.

© Crown copyright 2005 DfES 1336-2005 Getting on and falling out Family activities

Primary National Strategy



Family detectives

What happens when you can't agree in your family? It might be when you want to watch different things on TV or have different things for tea.

Talk about it together and write your ideas here if you want to.

Over the week act as family detectives to look at what you do when you fall out. Different members of the family might do different things.

We will meet at to talk about what we have found out.

Take it in turns to explain what you have found out. You might like to write your ideas here.

Are you good at sorting things out?

What kind of things do you do or say that seem to help to sort things out?

Is there anything you would like to do differently?



Peaceful problem solving

At school we have been trying to use peaceful problem solving when we fall out in the playground or in class.

Child

Explain what the 'peaceful problem-solving' process is. Use the *Peaceful problem-solving* sheet on the next page to help you.

The other members of the family should listen carefully and ask questions if they want to.

Why don't you stick the peaceful problem-solving sheet on your fridge and try to use the ideas when you fall out at home?

At the end of the week talk about these questions:

- Did you try peaceful problem solving?
- When?
- What happened?



Peaceful problem solving

Ready ...

Are you ready to think together?

How are you feeling and why?

Are you calm? Use your best calming-down tricks.

Steady ...

Take it in turns to talk it through.

Listen without interrupting.

Say what has happened, how you feel and why.

Say what you would like to happen.

Think of all the different things you could do to help you both feel OK.

Agree something that you both feel OK about.

Go ...

Go for it! Try out your idea.

And replay in slow motion.

Think about how you did it.

Check if things are OK.

What went well? What would you change next time? What did you learn?

★★★★★★



Getting on and falling out 13

Family discussion circle

Don't you think it strange that decisions in families seem to get made without everyone knowing how? Do you think it might be better if families talked more and made decisions together? Some families put aside a bit of time to talk. This allows for everyone to take part.

Why don't you set up your own family discussion circle? This might be a way that will work for you.

Setting up your own family discussion circle

Some ideas to get you started

Agree some simple rules.

Take it in turns to talk.

Listen to each other.

Don't put each other down by laughing or being rude.

You might like to use a speaking object to get you started. This might be a favourite stone or shell. You can only talk when you are holding the speaking object. This helps if you all want to speak at once.

Sit in a circle so that everyone can see each other.

Start a family discussion circle by taking it in turns for each person to say something good that has happened in the week.

Take it in turns to raise any things that you would like to talk about. These might be:

a problem to solve;

a decision to make;

a plan for something;

some news to give.

Choose something to talk about. Use the speaking object.

Don't forget to keep to the rules.

Copies of this document may be available from:

DfES Publications

Tel: 0845 60 222 60 Fax: 0845 60 333 60 Textphone: 0845 60 555 60 e-mail: dfes@prolog.uk.com

Ref: DfES 1336-2005 G

© Crown copyright 2005

Produced by the Department for Education and Skills

www.dfes.gov.uk

If this is not available in hard copy it can be downloaded from:

www.standards.dfes.gov.uk

The content of this publication may be reproduced free of charge by schools and local education authorities provided that the material is acknowledged as Crown copyright, the publication title is specified, it is reproduced accurately and not used in a misleading context. Anyone else wishing to reuse part or all of the content of this publication should apply to HMSO for a core licence.

The permission to reproduce Crown copyright protected material does not extend to any material in this publication which is identified as being the copyright of a third party.

Applications to reproduce the material from this publication should be addressed to:

HMSO, The Licensing Division, St Clements House 2-16 Colegate, Norwich NR3 1BQ Fax: 01603 723000

 $e\hbox{-mail: }hmsolicensing@cabinet\hbox{-office.} x.gsi.gov.uk$

department for

education and skills

creating opportunity, releasing potential, achieving excellence



